### **ACTON VALUES DIVERSITY**

# ALMOST ONE IN FOUR HOUSEHOLDS QUALIFY AS LOW-INCOME



### 24% of all households have low incomes

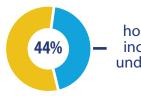
Low income varies by household size. For a household of 2, low income is \$62,550.

Source: HUD Comprehensive Housing Affordability Strategy (CHAS) 2010-2014

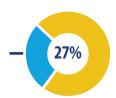
### RENTER-OCCUPIED UNITS ARE LESS LIKELY TO INCLUDE CHILDREN



#### **RENTER-OCCUPIED**







Source: 2011-2015 American Community Survey

### HALF OF RENTER-OCCUPIED HOUSEHOLDS LIVE ALONE

#### OWNER-OCCUPIED

#### **RENTER-OCCUPIED**





Source: 2011-2015 American Community Survey

# THE SENIOR POPULATION IS INCREASING. SENIORS ARE MORE LIKELY TO HAVE LOW INCOMES

The senior population (65+) will more than double

**2010** 2.411 seniors

21,924

**2030** 5.578 seniors

total population projection:

Although Acton's median household income is \$125,635, almost half of senior households have incomes less than \$60,000

**Acton's Median Household Income:** 

\$125,635

**Senior Median Income:** 

\$60,000

Sources: 2011-2015 American Community Survey

There are currently 79 local seniors on the wait list for senior public housing in Acton. The resident at the top of the list has been waiting since May 2011.

Source: 2010 U.S. Census and MAPC projections

Source: Acton Housing Authority

### HOUSING COSTS IN ACTON ARE INCREASINGLY OUT OF REACH

### 27% OF HOUSEHOLDS ARE COST-BURDENED BY HOUSING



More than one in four households spend over 30% of their income on housing

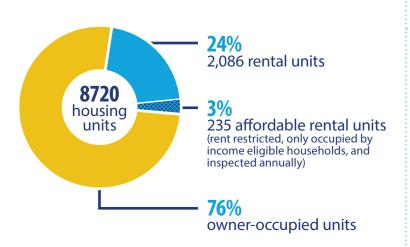
Sources: HUD Comprehensive Housing Affordability Strategy (CHAS) 2010-2014.

The median monthly rent for market rate apartments in Acton is \$2,475.

An affordable two-bedroom rent is restricted to \$1,550.

Sources: Trulia.com (data from 7/24/17-8/24/17), 2017 LIP rent for a 2bd unit minus the Town of Acton utility allowance

### A SMALL PERCENTAGE OF THE HOUSING STOCK IS AFFORDABLE RENTALS



Sources: 2011-2015 American Community Survey, DHCD Subsidized Housing Inventory (SHI)

### SALE PRICES ARE RISING FASTER THAN INCOME



Source: The Warren Group, Town Stats; Income information from 2000 US Census and 2011-2015 ACS

### BUYING A HOUSE IS TOO EXPENSIVE FOR CURRENT RESIDENTS

The median income in Acton is \$125,635.

Sales Price of What a Median-Income Household Can Afford:

\$440,000

**Median Sales Price of a House in 2017:** 

\$608,000

Sources: The Warren Group, Town Stats (2017 sales data through July); standard DHCD calculator (assuming 5% down payment, 4.1% interest rate, and Acton's 2017 tax rate)

People who work in Acton cannot afford to live here. The median annual income of people working in the town is \$60,996.

There are 10,061 employees working for 866 businesses in Acton, covering all industries.

Sources: 2016 Data from the Massachusetts Department of Labor and Workforce Development (http://lmi2.detma.org/lmi/lmi\_town.asp)